## Enantioselective Photoreactions of Tropolone Alkyl Ethers in a Crystalline Inclusion Complex with Optically Active 1,6-Di(*o*-chlorophenyl)-1,6-diphenylhexa-2,4-diyne-1,6-diol

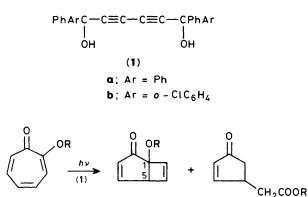
## Fumio Toda\* and Koichi Tanaka

Department of Industrial Chemistry, Faculty of Engineering, Ehime University, Matsuyama 790, Japan

Irradiation of complexes of tropolone alkyl ethers with optically active 1,6-di(*o*-chlorophenyl)-1,6-diphenylhexa-2,4diyne-1,6-diol in the crystalline state gave the [2 + 2] photoreaction product, 1-alkoxybicyclo[3.2.0]hepta-3,6-dien-2one, and its ring-opened derivative, alkyl 4-oxocyclopent-2-ene-1-acetate, in 100 and 72–91% enantiomeric excess.

Stereoselective photoreactions of guest compounds included into 1,1,6,6-tetraphenylhexa-2,4-diyne-1,6-diol (1a) have been reported.<sup>1-3</sup> Enantioselective photoreaction is expected when an optically active host compound is used instead of (1a). We now report the title reaction as an example of such reaction.

When a solution of (R)-(-)-(1b)<sup>4,5</sup> and an equimolar amount of (2a,b) in benzene-n-hexane (1:1) was allowed to stand for 12 h at room temperature, 1:1 complexes (3a,b) were formed as colourless needles in almost quantitative yields: (3a) m.p. 69–71 °C,  $[\alpha]_D$  –92.2°; (3b) m.p. 135–137 °C,  $[\alpha]_D$  –104°.† Irradiation of powdered (3a) by a high-pressure mercury lamp at room temperature for 72 h (50% conversion) gave (1S,5R)-(-)-1-methoxybicyclo-[3.2.0]hepta-3,6-dien-2-one (4a) {11% yield,  $[\alpha]_D$  -168°, 100% enantiomeric excess (e.e.) and (S)-(+)-methyl 4-oxocyclopent-2-ene-1-acetate (5a) (26% yield,  $[\alpha]_D$  +89.5°, 91% e.e.). Similar irradiation of (3b) for 83h (50% conversion) gave (1S,5R)-(-)-(**4b**) (12% yield,  $[\alpha]_D$  -189°, 100% e.e.) and (S)-(+)-(**5b**) (14% yield,  $[\alpha]_D$  +59.3°, 72% e.e.). Separation of (4) and (5) was carried out by column chromatography on silica gel using CHCl<sub>3</sub> as a solvent. The optical purity of (4) and (5) was determined by h.p.l.c. using a column containing an optically active solid phase, Chiralcel.<sup>‡</sup> The optical purity of (5a) was also confirmed by comparing its  $[\alpha]_{\rm D}$  with the reported value.<sup>6</sup> The absolute configurations of (4) and (5) have been studied.<sup>6</sup>



(4) a; R = Me b; R = Et

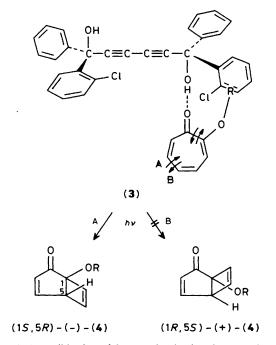
(2)

† All the  $[\alpha]_D$  values were measured in MeOH at a concentration (c) of 0.2.

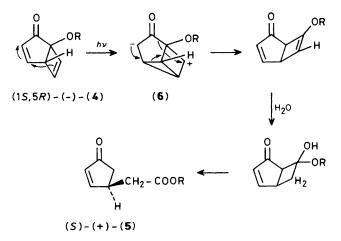
(5)

<sup>‡</sup> Chiralcel is available from Daicel Chemical Industries, Ltd., Himeji, Japan.

The enantioselective photoreaction of (2) to (4) in the complex with (1b) can be interpreted as follows: in a 1:1 complex of (R)-(-)-(1b) and (2), disrotatory [2 + 2] photoreaction of (2) occurs only in the A direction but not B direction according to a steric hindrance of the *o*-chlorophenyl group (Scheme 1), and gives (1S,5R)-(-)-(4) but not (1R,5S)-(+)-(4).



Scheme 1. A possible view of the enantioselective photoreaction of (2) in the crystalline inclusion complex with (R)-(-)-(1b).





Formation of (5a) (91% e.e.) and (5b) (72% e.e.) in the photoreaction of (3a) and (3b), respectively, shows that the conversion of (4) into (5) (Scheme 2)<sup>7</sup> proceeds with relatively low enantioselectivity. This is probably due to a small amount of water contaminant in the complex; the irradiation of (4a) (100% e.e.) and (4b) (100% e.e.) in 2% aqueous MeOH gave (5a) (45% e.e.) and (5b) (35% e.e.), respectively. It was also disclosed that this low enantioselective conversion of (4) into (5) is due to a photochemical racemisation of (5) via its reversible enolisation. Irradiation of a 2% aqueous MeOH solution of (5a) (97% e.e.) and (5b) (72% e.e.) for 4 h gave (5a) (34% e.e.) and (5b) (27% e.e.), respectively. However, the racemisation occurred very slowly in a dry MeOH solution. Contrarily, these results would support that the photochemical course from (4) to (5) does not contain any racemisation step. However, the enantioselectivity of the conversion of (4) into (5) in a crystalline inclusion complex could not be confirmed, since (4) did not form a complex with (1b).

We thank Professor Toyonobu Asao of Tohoku University for a kind gift of tropolone.

Received, 6th June 1986; Com. 767

## References

- 1 K. Tanaka and F. Toda, J. Chem. Soc., Chem. Commun., 1983, 593.
- 2 K. Tanaka and F. Toda, J. Chem. Soc. Jpn., 1984, 141.
- 3 M. Kaftory, K. Tanaka, and F. Toda, *J. Org. Chem.*, 1985, 50, 2154.
- 4 F. Toda, K. Tanaka, T. Omata, K. Nakamura, and T. Ōshima, J. Am. Chem. Soc., 1983, 105, 5151.
- 5 F. Toda, K. Tanaka, H. Ueda, and T. Öshima, *Isr. J. Chem.*, 1985, **25**, 338.
- 6 M. Zandomeneghi, M. Cavazza, C. Festa, and F. Pietra, J. Am. Chem. Soc., 1983, 105, 1839.
- 7 W. G. Dauben, K. Koch, S. L. Smith, and O. L. Chapman, J. Am. Chem. Soc., 1963, 85, 2616.